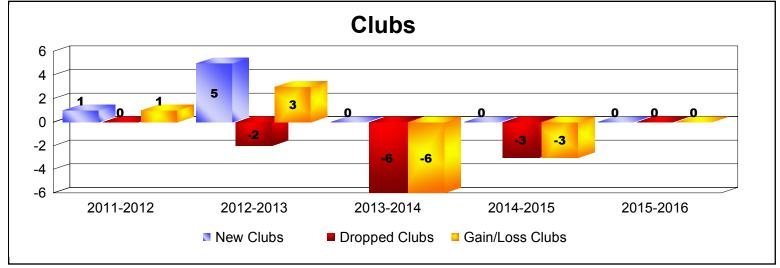
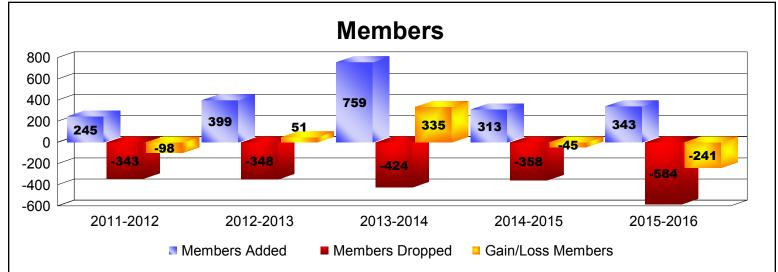
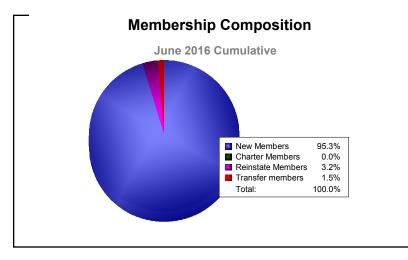
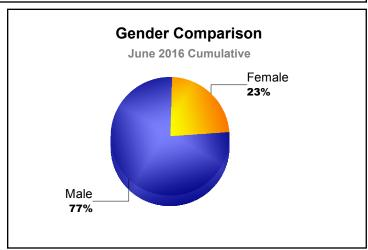
District 333 C
As of June 2016 Cumulative

Year	New Clubs	Dropped Clubs	Gain/ Loss Clubs	New Members	Charter Members	Reinstate Members	Transfer Members	Total Member Added	Total Members Dropped	Gain/ Loss Members
2011-2012	1	0	1	213	24	4	4	245	-343	-98
2012-2013	5	-2	3	281	107	0	11	399	-348	51
2013-2014	0	-6	-6	743	0	2	14	759	-424	335
2014-2015	0	-3	-3	310	0	2	1	313	-358	-45
2015-2016	0	0	0	327	0	11	5	343	-584	-241
Average	1	-2	-1	375	26	4	7	412	-411	0









MBR0065 Page 1 of 1 9/15/2016 10:43:48AM